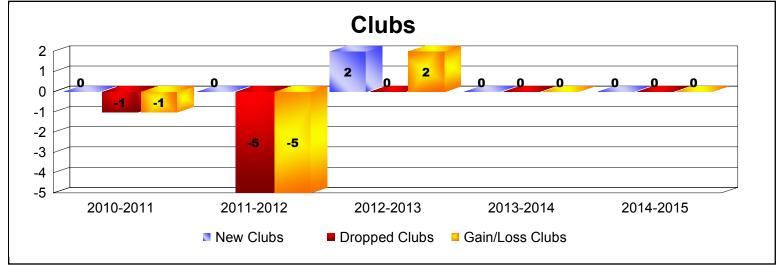
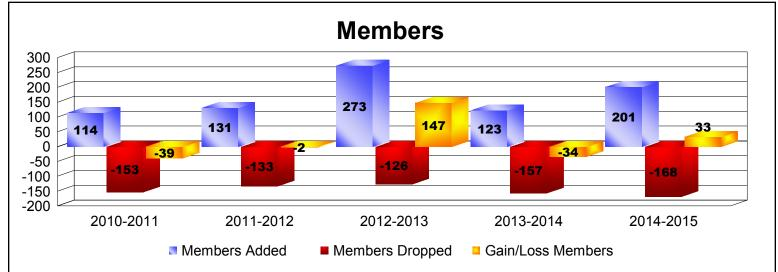
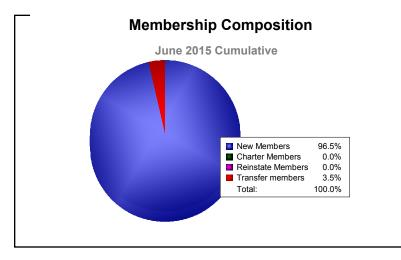
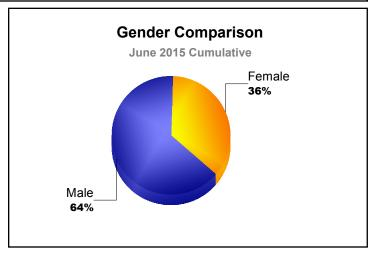
District LB 1 As of June 2015 Cumulative

Year	New Clubs	Dropped Clubs	Gain/ Loss Clubs	New Members	Charter Members	Reinstate Members	Transfer Members	Total Member Added	Total Members Dropped	Gain/ Loss Members
2010-2011	0	-1	-1	108	0	5	1	114	-153	-39
2011-2012	0	-5	-5	123	0	8	0	131	-133	-2
2012-2013	2	0	2	213	48	9	3	273	-126	147
2013-2014	0	0	0	119	0	4	0	123	-157	-34
2014-2015	0	0	0	194	0	0	7	201	-168	33
Average	0	-1	-1	151	10	5	2	168	-147	21









MBR0065 Page 1 of 1 7/23/2015 9:12:38AM